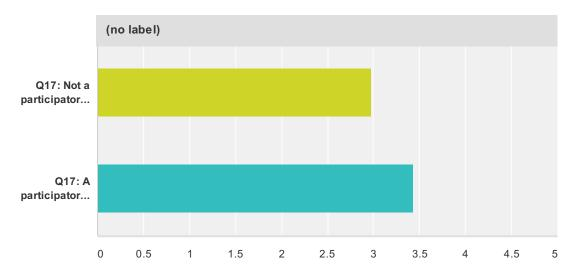
### Q1 Results of college goals are regularly shared with campus constituencies.

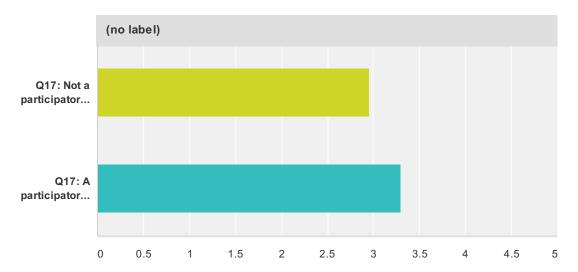
Answered: 76 Skipped: 0



| (no label)                                |                      |          |        |                   |                              |       |  |  |
|---|----------------------|----------|--------|-------------------|------------------------------|-------|--|--|
|   | Strongly<br>Disagree | Disagree | Agree  | Strongly<br>Agree | Don't Know/Not<br>Applicable | Total |  |  |
| Q17: Not a participatory governance       | 0.00%                | 21.74%   | 54.35% | 19.57%            | 4.35%                        |       |  |  |
| committee member                          | 0                    | 10       | 25     | 9                 | 2                            | 46    |  |  |
| Q17: A participatory governance committee | 0.00%                | 10.00%   | 36.67% | 53.33%            | 0.00%                        |       |  |  |
| member                                    | 0                    | 3        | 11     | 16                | 0                            | 30    |  |  |

### Q2 A consultative planning process is used to identify needed areas of improvement.

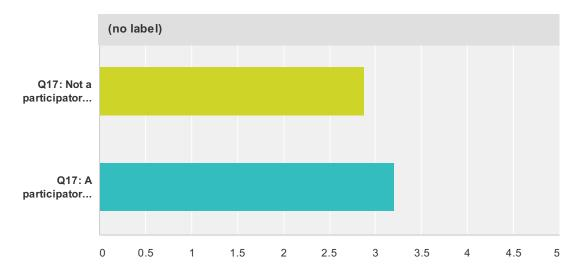
Answered: 76 Skipped: 0



| (no label)   |                      |                 |                  |                     |                              |       |  |  |
|--|----------------------|-----------------|------------------|---------------------|------------------------------|-------|--|--|
|  | Strongly<br>Disagree | Disagree        | Agree            | Strongly<br>Agree   | Don't Know/Not<br>Applicable | Total |  |  |
| Q17: Not a participatory governance committee member | <b>2.17%</b><br>1    | <b>15.22%</b> 7 | <b>54.35%</b> 25 | <b>15.22%</b> 7     | <b>13.04%</b> 6              | 46    |  |  |
| Q17: A participatory governance committee member     | <b>3.33%</b> 1       | <b>13.33%</b> 4 | <b>33.33%</b> 10 | <b>50.00%</b><br>15 | <b>0.00%</b><br>0            | 30    |  |  |

# Q3 Employees have adequate opportunities to participate in the development of financial plans and budgets.

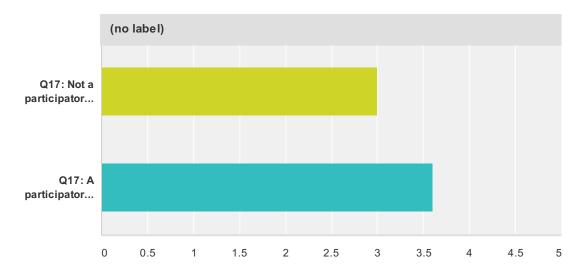
Answered: 76 Skipped: 0



| (no label)                                |                      |          |        |                   |                              |       |  |  |
|---|----------------------|----------|--------|-------------------|------------------------------|-------|--|--|
|   | Strongly<br>Disagree | Disagree | Agree  | Strongly<br>Agree | Don't Know/Not<br>Applicable | Total |  |  |
| Q17: Not a participatory governance       | 2.17%                | 28.26%   | 39.13% | 21.74%            | 8.70%                        |       |  |  |
| committee member                          | 1                    | 13       | 18     | 10                | 4                            | 46    |  |  |
| Q17: A participatory governance committee | 3.33%                | 13.33%   | 43.33% | 40.00%            | 0.00%                        |       |  |  |
| member                                    | 1                    | 4        | 13     | 12                | 0                            | 30    |  |  |

### Q4 The College works collaboratively towards the achievement of college goals.

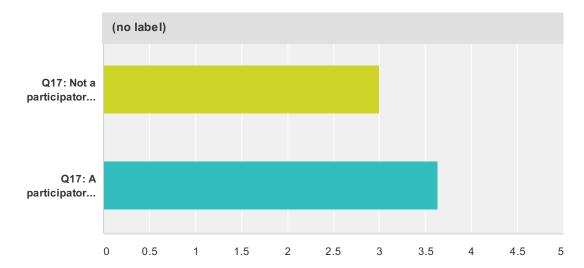
Answered: 76 Skipped: 0



| (no label)                                |                      |          |        |                   |                              |       |  |  |
|---|----------------------|----------|--------|-------------------|------------------------------|-------|--|--|
|   | Strongly<br>Disagree | Disagree | Agree  | Strongly<br>Agree | Don't Know/Not<br>Applicable | Total |  |  |
| Q17: Not a participatory governance       | 4.35%                | 13.04%   | 56.52% | 21.74%            | 4.35%                        |       |  |  |
| committee member                          | 2                    | 6        | 26     | 10                | 2                            | 46    |  |  |
| Q17: A participatory governance committee | 0.00%                | 6.67%    | 26.67% | 66.67%            | 0.00%                        |       |  |  |
| member                                    | 0                    | 2        | 8      | 20                | 0                            | 30    |  |  |

## Q5 I am satisfied with the amount of opportunity I have to participate in collegewide planning.

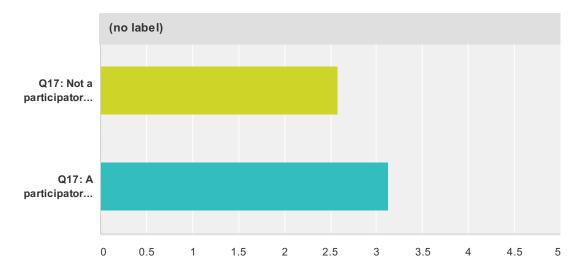
Answered: 76 Skipped: 0



| (no label)   |                      |                     |                  |                     |                              |       |  |  |
|--|----------------------|---------------------|------------------|---------------------|------------------------------|-------|--|--|
|  | Strongly<br>Disagree | Disagree            | Agree            | Strongly<br>Agree   | Don't Know/Not<br>Applicable | Total |  |  |
| Q17: Not a participatory governance committee member | <b>0.00%</b><br>0    | <b>30.43%</b><br>14 | <b>32.61%</b> 15 | <b>30.43%</b><br>14 | <b>6.52%</b> 3               | 46    |  |  |
| Q17: A participatory governance committee member     | <b>0.00%</b><br>0    | <b>6.67%</b> 2      | <b>23.33%</b> 7  | <b>70.00%</b> 21    | <b>0.00%</b><br>0            | 30    |  |  |

### Q6 The program review process helps to promote positive change on campus.

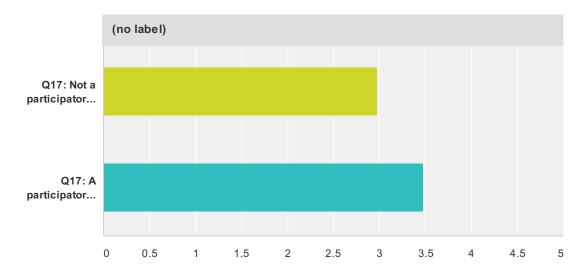
Answered: 76 Skipped: 0



| (no label)                                |                      |          |        |                   |                              |       |  |  |
|---|----------------------|----------|--------|-------------------|------------------------------|-------|--|--|
|   | Strongly<br>Disagree | Disagree | Agree  | Strongly<br>Agree | Don't Know/Not<br>Applicable | Total |  |  |
| Q17: Not a participatory governance       | 8.70%                | 34.78%   | 28.26% | 15.22%            | 13.04%                       |       |  |  |
| committee member                          | 4                    | 16       | 13     | 7                 | 6                            | 46    |  |  |
| Q17: A participatory governance committee | 3.33%                | 10.00%   | 56.67% | 30.00%            | 0.00%                        |       |  |  |
| member                                    | 1                    | 3        | 17     | 9                 | 0                            | 30    |  |  |

## Q7 The role of employees in participatory governance is clearly stated and publicized.

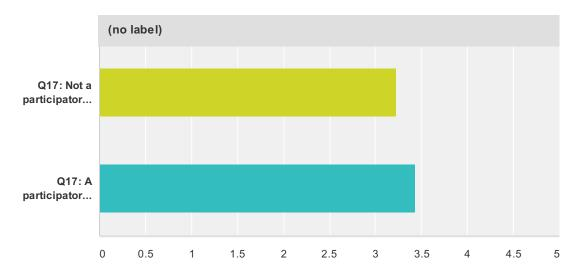
Answered: 73 Skipped: 3



| (no label)   |                      |                 |                  |                     |                              |       |  |  |
|--|----------------------|-----------------|------------------|---------------------|------------------------------|-------|--|--|
|  | Strongly<br>Disagree | Disagree        | Agree            | Strongly<br>Agree   | Don't Know/Not<br>Applicable | Total |  |  |
| Q17: Not a participatory governance committee member | <b>0.00%</b>         | <b>25.00%</b>   | <b>43.18%</b> 19 | <b>22.73%</b><br>10 | <b>9.09%</b><br>4            | 44    |  |  |
| Q17: A participatory governance committee member     | <b>0.00%</b>         | <b>10.34%</b> 3 | <b>31.03%</b> 9  | <b>58.62%</b><br>17 | <b>0.00%</b><br>0            | 29    |  |  |

### Q8 The procedures for hiring employees are clearly stated.

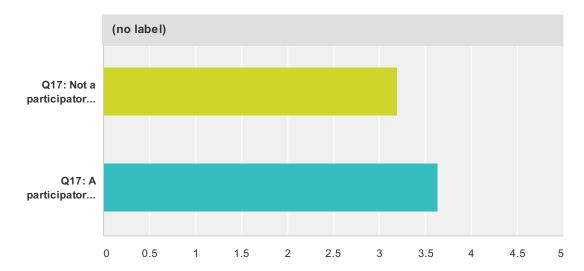
Answered: 75 Skipped: 1



| (no label)                                |                      |          |        |                   |                              |       |  |  |
|---|----------------------|----------|--------|-------------------|------------------------------|-------|--|--|
|   | Strongly<br>Disagree | Disagree | Agree  | Strongly<br>Agree | Don't Know/Not<br>Applicable | Total |  |  |
| Q17: Not a participatory governance       | 0.00%                | 11.11%   | 51.11% | 33.33%            | 4.44%                        |       |  |  |
| committee member                          | 0                    | 5        | 23     | 15                | 2                            | 45    |  |  |
| Q17: A participatory governance committee | 3.33%                | 6.67%    | 33.33% | 56.67%            | 0.00%                        |       |  |  |
| member                                    | 1                    | 2        | 10     | 17                | 0                            | 30    |  |  |

## Q9 Cañada College encourages staff and faculty participation in the decision-making process.

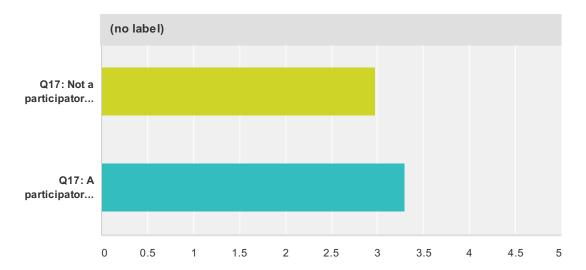
Answered: 75 Skipped: 1



| (no label)   |                      |                 |                  |                     |                              |       |  |  |
|--|----------------------|-----------------|------------------|---------------------|------------------------------|-------|--|--|
|  | Strongly<br>Disagree | Disagree        | Agree            | Strongly<br>Agree   | Don't Know/Not<br>Applicable | Total |  |  |
| Q17: Not a participatory governance committee member | <b>2.22%</b><br>1    | <b>11.11%</b> 5 | <b>46.67%</b> 21 | <b>33.33%</b><br>15 | <b>6.67%</b> 3               | 45    |  |  |
| Q17: A participatory governance committee member     | <b>0.00%</b><br>0    | <b>3.33%</b>    | <b>30.00%</b> 9  | <b>66.67%</b> 20    | <b>0.00%</b><br>0            | 30    |  |  |

### Q10 Overall, the participatory governace process is working well at Cañada.

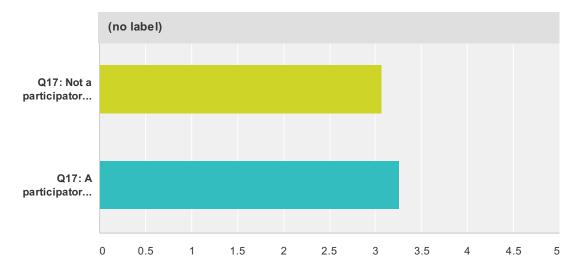
Answered: 76 Skipped: 0



| no label)                                 |                      |          |        |                   |                              |       |  |  |
|---|----------------------|----------|--------|-------------------|------------------------------|-------|--|--|
|   | Strongly<br>Disagree | Disagree | Agree  | Strongly<br>Agree | Don't Know/Not<br>Applicable | Total |  |  |
| Q17: Not a participatory governance       | 0.00%                | 21.74%   | 39.13% | 19.57%            | 19.57%                       |       |  |  |
| committee member                          | 0                    | 10       | 18     | 9                 | 9                            | 46    |  |  |
| Q17: A participatory governance committee | 0.00%                | 13.33%   | 43.33% | 43.33%            | 0.00%                        |       |  |  |
| member                                    | 0                    | 4        | 13     | 13                | 0                            | 30    |  |  |

# Q11 There are clear divisions of authority and responsibility between and among the District Office, the Board of Trustees, and Cañada College.

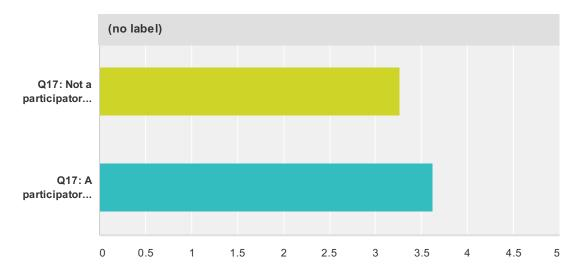
Answered: 76 Skipped: 0



| (no label)                                |                      |          |        |                   |                              |       |  |  |
|---|----------------------|----------|--------|-------------------|------------------------------|-------|--|--|
|   | Strongly<br>Disagree | Disagree | Agree  | Strongly<br>Agree | Don't Know/Not<br>Applicable | Total |  |  |
| Q17: Not a participatory governance       | 2.17%                | 4.35%    | 43.48% | 13.04%            | 36.96%                       |       |  |  |
| committee member                          | 1                    | 2        | 20     | 6                 | 17                           | 46    |  |  |
| Q17: A participatory governance committee | 3.33%                | 10.00%   | 36.67% | 40.00%            | 10.00%                       |       |  |  |
| member                                    | 1                    | 3        | 11     | 12                | 3                            | 30    |  |  |

### Q12 I am familiar with the institutional SLOs and their purpose.

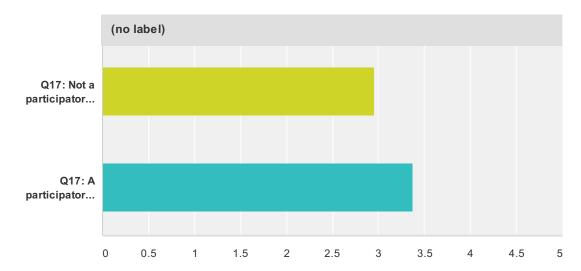
Answered: 75 Skipped: 1



| (no label)   |                      |                   |                  |                     |                              |       |  |  |
|--|----------------------|-------------------|------------------|---------------------|------------------------------|-------|--|--|
|  | Strongly<br>Disagree | Disagree          | Agree            | Strongly<br>Agree   | Don't Know/Not<br>Applicable | Total |  |  |
| Q17: Not a participatory governance committee member | <b>0.00%</b>         | <b>8.70%</b> 4    | <b>47.83%</b> 22 | <b>32.61%</b><br>15 | <b>10.87%</b> 5              | 46    |  |  |
| Q17: A participatory governance committee member     | <b>0.00%</b><br>O    | <b>0.00%</b><br>0 | <b>37.93%</b>    | <b>62.07%</b><br>18 | <b>0.00%</b><br>0            | 29    |  |  |

## Q13 I engage other faculty/staff in my department in dialogues about assessment results and subsequent action plans.

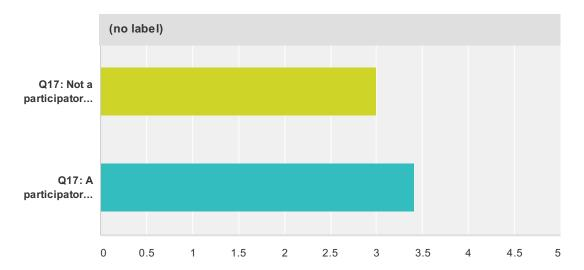
Answered: 76 Skipped: 0



| (no label)   |                      |                    |                  |                     |                              |       |  |  |  |  |  |
|--|----------------------|--------------------|------------------|---------------------|------------------------------|-------|--|--|--|--|--|
|  | Strongly<br>Disagree | Disagree           | Agree            | Strongly<br>Agree   | Don't Know/Not<br>Applicable | Total |  |  |  |  |  |
| Q17: Not a participatory governance committee member | <b>0.00%</b><br>0    | <b>17.39%</b><br>8 | <b>52.17%</b> 24 | <b>13.04%</b> 6     | <b>17.39%</b><br>8           | 46    |  |  |  |  |  |
| Q17: A participatory governance committee member     | <b>3.33%</b>         | <b>6.67%</b> 2     | <b>40.00%</b> 12 | <b>50.00%</b><br>15 | <b>0.00%</b><br>0            | 30    |  |  |  |  |  |

### Q14 I use assessment results to inform subsequent plans.

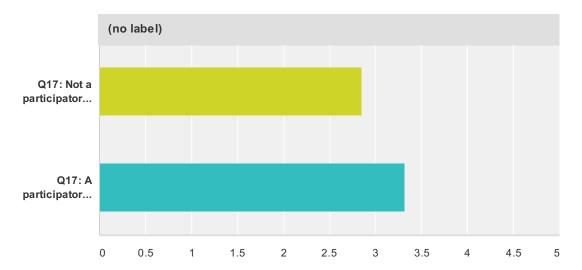
Answered: 74 Skipped: 2



| (no label)                                |                      |          |        |                   |                              |       |  |  |  |  |  |
|---|----------------------|----------|--------|-------------------|------------------------------|-------|--|--|--|--|--|
|   | Strongly<br>Disagree | Disagree | Agree  | Strongly<br>Agree | Don't Know/Not<br>Applicable | Total |  |  |  |  |  |
| Q17: Not a participatory governance       | 4.44%                | 11.11%   | 46.67% | 20.00%            | 17.78%                       |       |  |  |  |  |  |
| committee member                          | 2                    | 5        | 21     | 9                 | 8                            | 45    |  |  |  |  |  |
| Q17: A participatory governance committee | 0.00%                | 6.90%    | 41.38% | 44.83%            | 6.90%                        |       |  |  |  |  |  |
| member                                    | 0                    | 2        | 12     | 13                | 2                            | 29    |  |  |  |  |  |

### Q15 I use assessment results to inform resource requests.

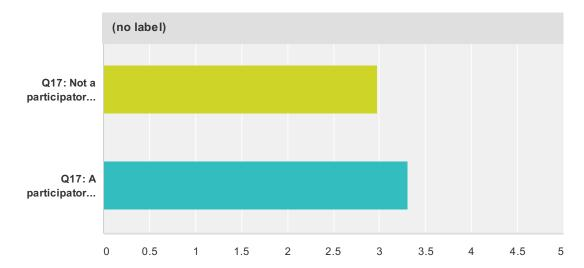
Answered: 76 Skipped: 0



| (no label)                                |                      |          |        |                   |                              |       |  |  |  |  |  |
|---|----------------------|----------|--------|-------------------|------------------------------|-------|--|--|--|--|--|
|   | Strongly<br>Disagree | Disagree | Agree  | Strongly<br>Agree | Don't Know/Not<br>Applicable | Total |  |  |  |  |  |
| Q17: Not a participatory governance       | 4.35%                | 17.39%   | 34.78% | 15.22%            | 28.26%                       |       |  |  |  |  |  |
| committee member                          | 2                    | 8        | 16     | 7                 | 13                           | 46    |  |  |  |  |  |
| Q17: A participatory governance committee | 0.00%                | 13.33%   | 36.67% | 43.33%            | 6.67%                        |       |  |  |  |  |  |
| member                                    | 0                    | 4        | 11     | 13                | 2                            | 30    |  |  |  |  |  |

## Q16 I see how assessment can inform decisions about curriculum, resource allocation, etc.

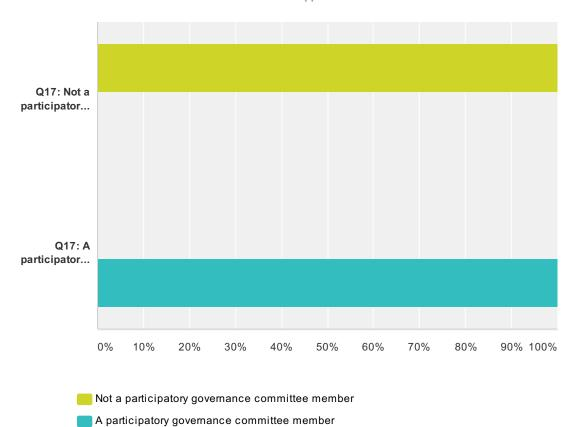
Answered: 75 Skipped: 1



| (no label)                                |                      |          |        |                   |                              |       |  |  |  |  |  |
|---|----------------------|----------|--------|-------------------|------------------------------|-------|--|--|--|--|--|
|   | Strongly<br>Disagree | Disagree | Agree  | Strongly<br>Agree | Don't Know/Not<br>Applicable | Total |  |  |  |  |  |
| Q17: Not a participatory governance       | 6.67%                | 6.67%    | 55.56% | 17.78%            | 13.33%                       |       |  |  |  |  |  |
| committee member                          | 3                    | 3        | 25     | 8                 | 6                            | 45    |  |  |  |  |  |
| Q17: A participatory governance committee | 0.00%                | 6.67%    | 53.33% | 36.67%            | 3.33%                        |       |  |  |  |  |  |
| member                                    | 0                    | 2        | 16     | 11                | 1                            | 30    |  |  |  |  |  |

#### Q17 I am:

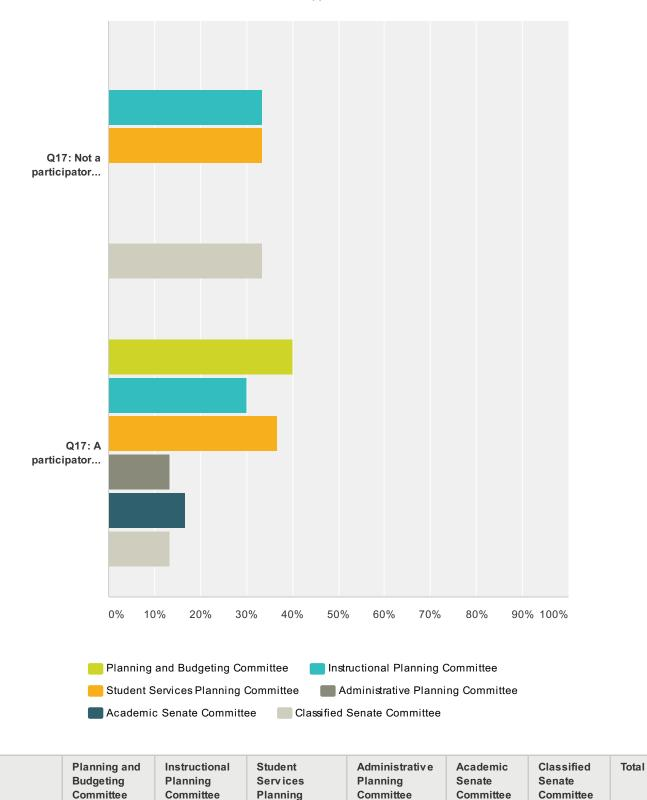
Answered: 76 Skipped: 0



|  | Not a participatory governance committee member | A participatory governance committee member | Total |
|--|---|---|-------|
| Q17: Not a participatory governance committee member | <b>100.00%</b> 46                               | <b>0.00%</b><br>0                           | 46    |
| Q17: A participatory governance committee member     | <b>0.00%</b><br>O                               | <b>100.00%</b><br>30                        | 30    |
| Total Respondents                                    | 46  | 30  | 76    |

## Q18 If you are a committee member, which committee(s) do you serve? (Check all that apply)

Answered: 33 Skipped: 43

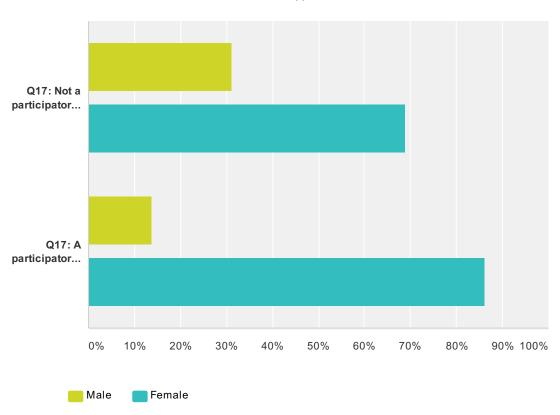


Committee

|        | · · · · · · · · · · · · · · · · · · · |                       |                         |   |  |   |
|--------|---------------------------------------|-----------------------|-------------------------|---|--|---|
| 0.00%  | 33.33%                                | 33.33%                | 0.00%                   | 0.00%   | 33.33%   |   |
| 0      | 1                                     | 1                     | 0                       | 0   | 1  | 3   |
|        |                                       |                       |                         |   |  |   |
|        |                                       |                       |                         |   |  |   |
|        |                                       |                       |                         |   |  |   |
| 40.00% | 30.00%                                | 36.67%                | 13.33%                  | 16.67%  | 13.33%   |   |
| 12     | 9                                     | 11                    | 4                       | 5   | 4  | 45  |
|        |                                       |                       |                         |   |  |   |
| 12     | 10                                    | 12                    | 4                       | 5   | 5  | 33  |
|        | 40.00%<br>12                          | 40.00% 30.00%<br>12 9 | 40.00% 30.00% 36.67% 11 | 0 1 1 0<br>40.00% 30.00% 36.67% 13.33%<br>12 9 11 4 | 0 1 1 1 0 0<br>40.00% 30.00% 36.67% 13.33% 16.67%<br>12 9 11 4 5 | 0         1         1         0         0         1           40.00%         30.00%         36.67%         13.33%         16.67%         13.33%           12         9         11         4         5         4 |

#### Q19 What is your gender?

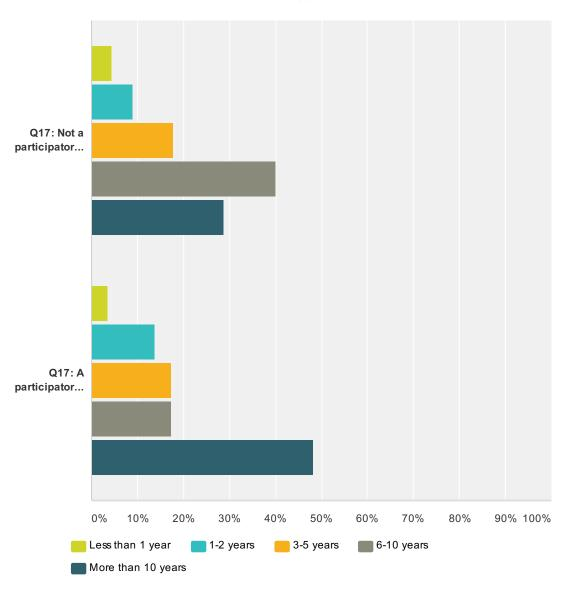
Answered: 74 Skipped: 2



|  | Male                | Female              | Total |
|--|---------------------|---------------------|-------|
| Q17: Not a participatory governance committee member | <b>31.11%</b><br>14 | <b>68.89%</b><br>31 | 45    |
| Q17: A participatory governance committee member     | <b>13.79%</b> 4     | <b>86.21%</b> 25    | 29    |
| Total Respondents                                    | 18                  | 56                  | 74    |

### Q20 How many years have you been at Cañada College?

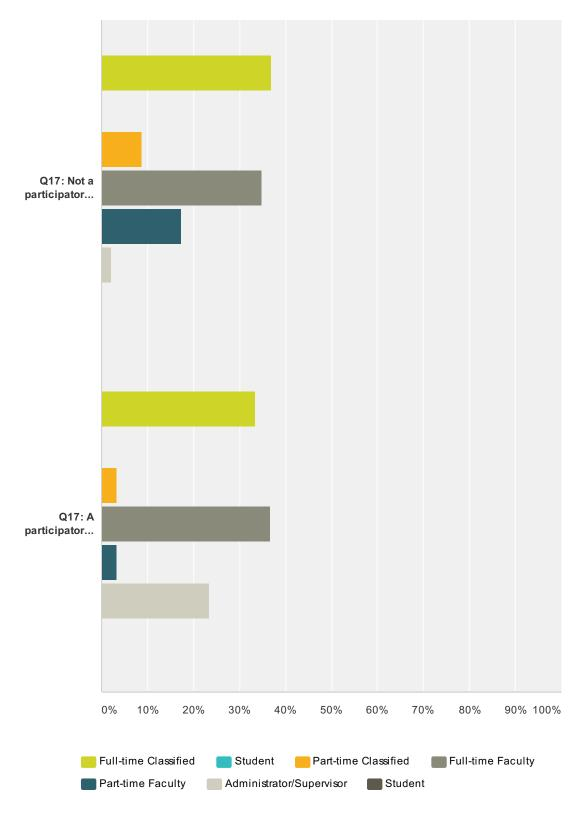




|  | Less than 1<br>year | 1-2<br>years    | 3-5<br>years       | 6-10<br>years       | More than 10 years  | Total |
|--|---------------------|-----------------|--------------------|---------------------|---------------------|-------|
| Q17: Not a participatory governance committee member | <b>4.44%</b> 2      | <b>8.89%</b> 4  | <b>17.78%</b><br>8 | <b>40.00%</b><br>18 | <b>28.89%</b><br>13 | 45    |
| Q17: A participatory governance committee member     | <b>3.45%</b>        | <b>13.79%</b> 4 | <b>17.24%</b> 5    | <b>17.24%</b> 5     | <b>48.28%</b><br>14 | 29    |
| Total Respondents                                    | 3                   | 8               | 13                 | 23                  | 27                  | 74    |

#### Q21 What is you employment status?



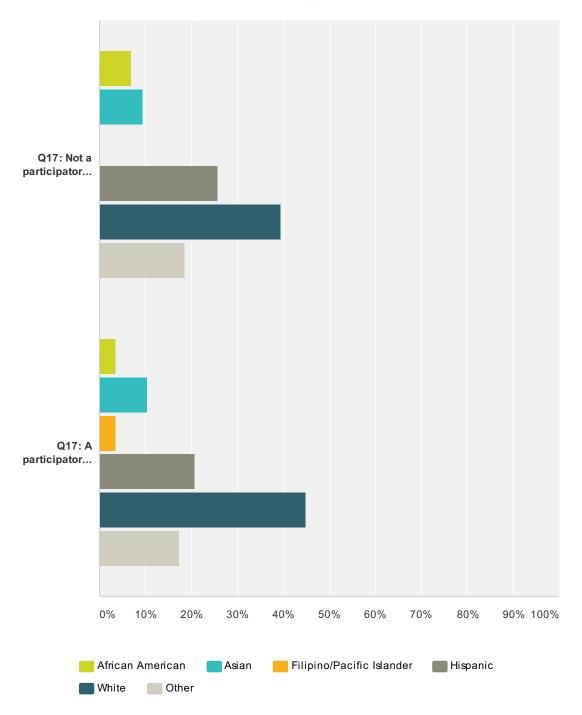


|  | Full-time Stude Classified | Part-time<br>Classified | Full-<br>time<br>Faculty | Part-<br>time<br>Faculty | Administrator/Supervisor | Student | Total |
|--|----------------------------|-------------------------|--------------------------|--------------------------|--------------------------|---------|-------|
|--|----------------------------|-------------------------|--------------------------|--------------------------|--------------------------|---------|-------|

| Q17: Not a                    | 36.96% | 0.00% | 8.70%  | 34.78% | 17.39% | 2.17%  | 0.00% |    |
|-------------------------------|--------|-------|--------|--------|--------|--------|-------|----|
| participatory                 | 17     | 0     | 4      | 16     | 8      | 1      | 0     | 46 |
| governance                    |        |       |        |        |        |        |       |    |
| committee member              |        |       |        |        |        |        |       |    |
|                               |        |       | 2 220/ |        |        |        |       |    |
| Q17: A participatory          | 33.33% | 0.00% | 3.33%  | 36.67% | 3.33%  | 23.33% | 0.00% |    |
| govemance<br>committee member | 10     | 0     | 1      | 11     | 1      | 7      | 0     | 30 |
| Total Respondents             | 27     | 0     | 5      | 27     | 9      | 8      | 0     | 76 |

### Q22 What ethnic group do you mostly identify with?





|  | African<br>American | Asian          | Filipino/Pacific<br>Islander | Hispanic            | White               | Other              | Total |
|--|---------------------|----------------|------------------------------|---------------------|---------------------|--------------------|-------|
| Q17: Not a participatory governance committee member | <b>6.98%</b>        | <b>9.30%</b> 4 | <b>0.00%</b><br>0            | <b>25.58%</b><br>11 | <b>39.53%</b><br>17 | <b>18.60%</b><br>8 | 43    |
| Q17: A participatory governance committee member     | <b>3.45%</b>        | <b>10.34%</b>  | <b>3.45%</b>                 | <b>20.69%</b><br>6  | <b>44.83%</b><br>13 | <b>17.24%</b> 5    | 29    |
| Total Respondents                                    | 4                   | 7              | 1                            | 17                  | 30                  | 13                 | 72    |