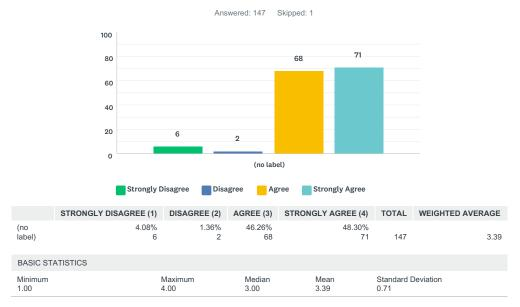
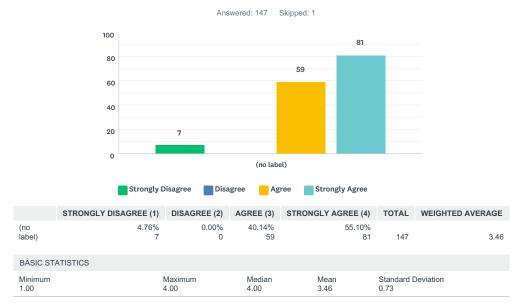
Q1 Through my educational experience at Cañada College, I can apply theories or concepts to solving practical problems.



Q2 Through my educational experience at Cañada College, I can analyze the basic elements of an argument, idea, or theory.



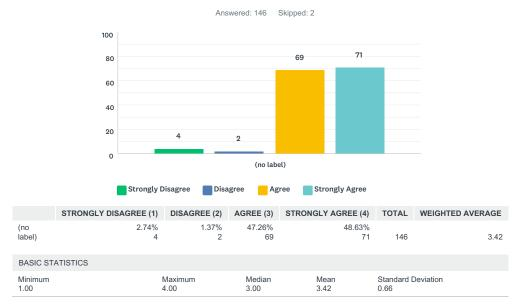
Q3 Through my educational experience at Cañada College, I can select, evaluate, and use information to support a conclusion.



Q4 Through my educational experience at Cañada College, I can draw from a variety of sources and inspirations to create unique, imaginative or innovative ideas or works.



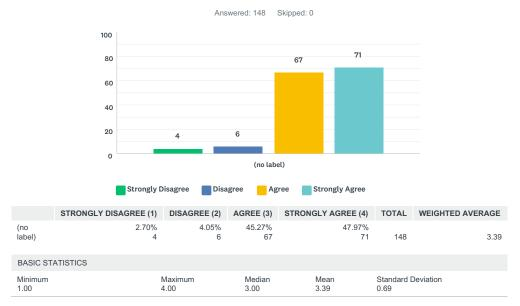
Q5 Through my educational experience at Cañada College, I can identify and evaluate multiple approaches to solving problems.



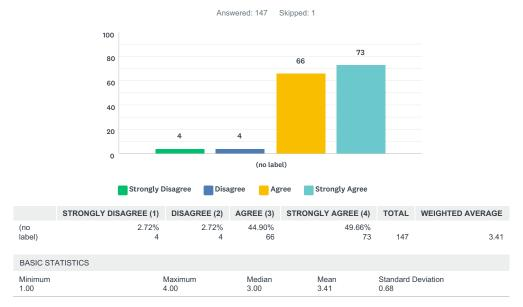
Q6 Through my educational experience at Cañada College, I can apply the knowledge or skills that I acquired in one discipline to work that I do in another discipline.



Q7 Through my educational experience at Cañada College, I can speak clearly and effectively to convey an idea or set of facts.



Q8 Through my educational experience at Cañada College, I can write clearly and effectively to convey an idea or set of facts.



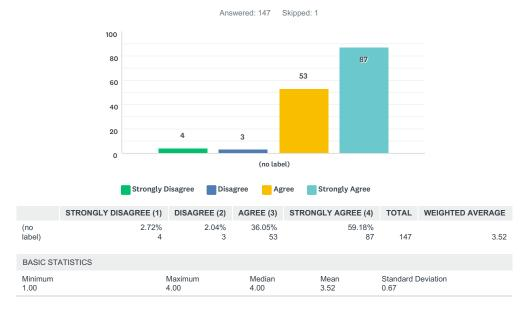
Q9 Through my educational experience at Cañada College, I can find and evaluate sources of information and cite sources appropriately according to institutional and discipline standards.



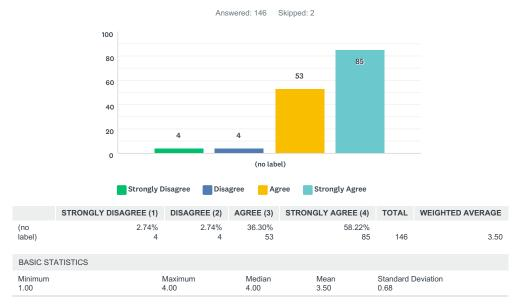
Q10 Through my educational experience at Cañada College, I can integrate ideas or information from a variety of sources into a document or report.



Q11 Through my educational experience at Cañada College, I can understand the perspective of people who hold religious beliefs, political opinions, or personal values that substantially differ from my own.



Q12 Through my educational experience at Cañada College, I can work effectively with diverse groups of people to accomplish a task or solve a problem.



Q13 Through my educational experience at Cañada College, I can identify the contributions of people from a different economic, social, racial or ethnic background than my own.



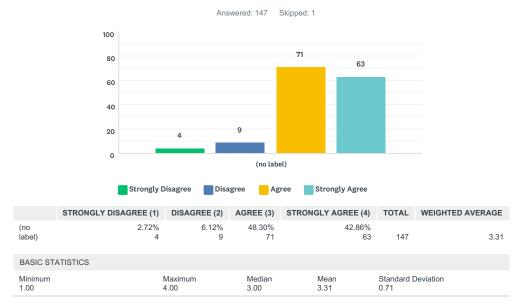
Q14 Through my educational experience at Cañada College, I can use equations to analyze and solve problems.



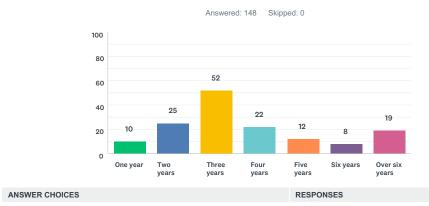
Q15 Through my educational experience at Cañada College, I can make judgments and draw conclusions from data presented in graphs, tables, or diagrams.



Q16 Through my educational experience at Cañada College, I can critically analyze whether data, presented in graphs, tables or diagrams, support appropriate conclusions.

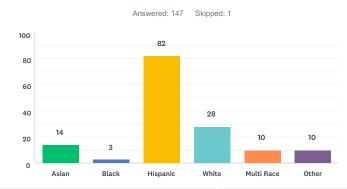


Q17 Including this year, how many years have you attended Cañada College?



One year (1)			6.76%		10
Two years (2)			16.89%		25
Three years (3)			35.14%		52
Four years (4)			14.86%		22
Five years (5)			8.11%		12
Six years (6)			5.41%		8
Over six years (7)			12.84%		19
TOTAL					148
BASIC STATISTICS					
Minimum 1.00	Maximum 7.00	Median 3.00	Mean 3.68	Standard Deviation 1.73	

Q18 My primary ethnicity is:



ANSWER CHOICES			RESPONSES		
Asian (1)			9.52%		14
Black (2)			2.04%		3
Hispanic (3)			55.78%		82
White (4)			19.05%		28
Multi Race (5)			6.80%		10
Other (6)			6.80%		10
TOTAL					147
BASIC STATISTICS					
Minimum 1.00	Maximum 6.00	Median 3.00	Mean 3.32	Standard Deviation 1.17	

TOTAL

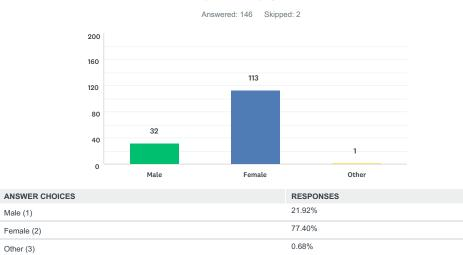
32

113

1

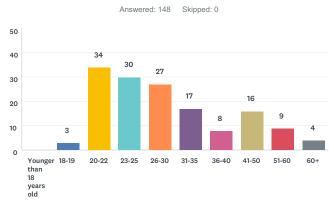
146

Q19 My primary gender is:

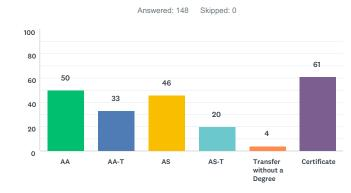


BASIC STATISTICS				
Minimum	Maximum	Median	Mean	Standard Deviation
1.00	3.00	2.00	1.79	0.43

Q20 My age is:



ANSWER CHOICES				RESPONSES	
Younger than 18 years old (1)				0.00%	0
18-19 (2)				2.03%	3
20-22 (3)				22.97%	34
23-25 (4)				20.27%	30
26-30 (5)				18.24%	27
31-35 (6)				11.49%	17
36-40 (7)				5.41%	8
41-50 (8)				10.81%	16
51-60 (9)				6.08%	9
60+ (10)				2.70%	4
TOTAL					148
BASIC STATISTICS					
Minimum 2.00	Maximum 10.00	Median 5.00	Mean 5.20	Standard Deviation 2.05	



ANSWER CHOICES			RESP	ONSES	
AA (1)			33.78	%	50
AA-T (2)			22.30	%	33
AS (3)			31.08	%	46
AS-T (4)			13.51	%	20
Transfer without a Degree (5)			2.70%	, D	4
Certificate (6)			41.22	%	61
Total Respondents: 148					
BASIC STATISTICS					
Minimum 1.00	Maximum 6.00	Median 3.00	Mean 3.36	Standard Deviation 1.92	

in

Q22 Major



I am earning a degree/certificate in: 14.25 1.00 46.00 26.50 25.51

22 / 23

Q23 If you would like, you may include additional comments about your learning experience at Cañada College?

Answered: 40 Skipped: 108