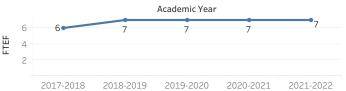
Psychology

7A

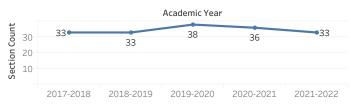
Enrollments



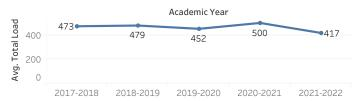
FTEF



Section Count

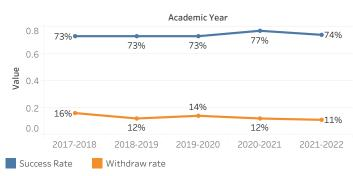


LOAD

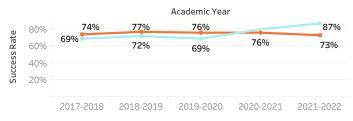


80

Success and Withdraw Rate

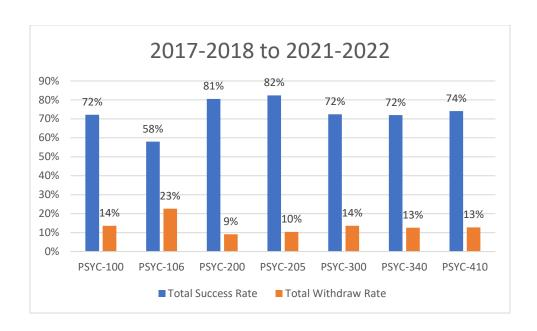


Success Rate Modality



*NOTE: All metrics for subpopulations with fewer than 10 students are suppressed. 6/9/2022 12:52:07 AM. To avoid misinterpretation of dashboard data, consultation with PRIE is strongly recommended prior to using any of the data for research or publication.

Face to Face Online



Department	DI Category	Disaggregation	Subpopulation	Gap
Psychology	Access	Gender	Male	7.1%
Psychology	Access	Low Income	Not Low Income	6.0%
Psychology	Success	First Gen	First Gen	9.1%
Psychology	Success	Race/Eth & Gender	Black - Non-Hispanic - Female	24.4%
Psychology	Success	Race/Eth & Gender	Hispanic - Female	9.5%
Psychology	Success	Race/Ethnicity	Black - Non-Hispanic	19.3%
Psychology	Success	Race/Ethnicity	Hispanic	8.2%
Psychology	Withdraws	Race/Eth & Gender	Hispanic - Female	5.3%