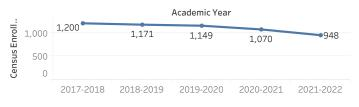
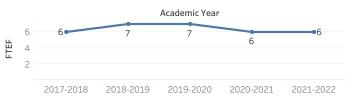
History

7A

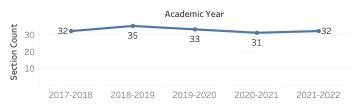




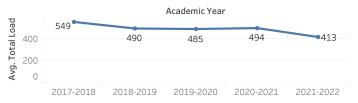
FTEF



Section Count

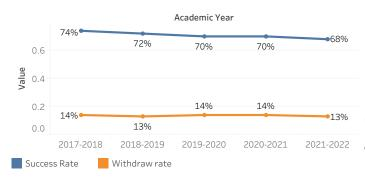


LOAD

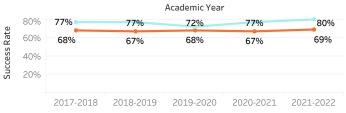


8C

Success and Withdraw Rate

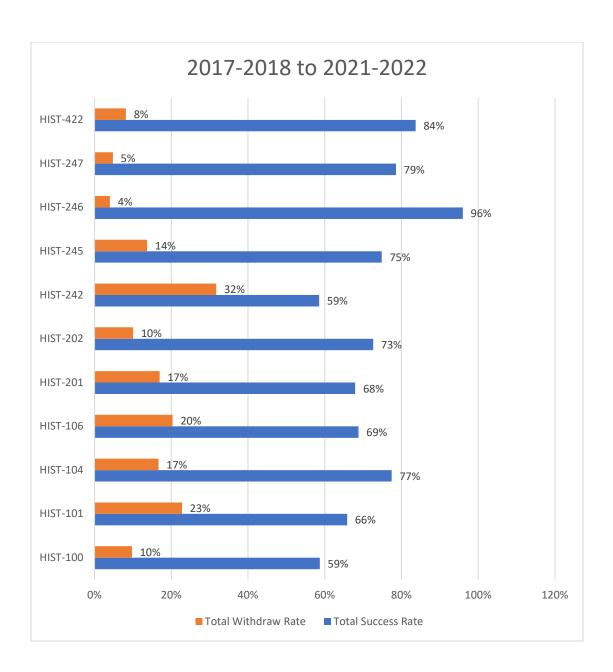


Success Rate Modality



*NOTE: All metrics for subpopulations with fewer than 10 students are suppressed. 6/9/2022 12:52:07 AM. To avoid misinterpretation of dashboard data, consultation with PRIE is strongly recommended prior to using any of the data for research or publication.

Face to Face Online



Department	DI Category	Disaggregation	Subpopulation	Gap
History	Access	Disability	No Disability	3.3%
History	Access	First Gen	Not First Gen	8.0%
History	Access	Gender	Female	8.0%
History	Access	Low Income	Not Low Income	5.6%
History	Success	First Gen	First Gen	7.1%
History	Success	Race/Eth & Gender	Hispanic Female	8.1%
History	Success	Race/Ethnicity	Hispanic	5.9%
History	Withdraws	Age	29-39	10.5%